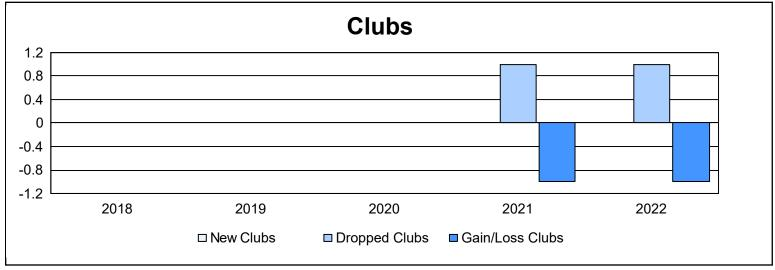
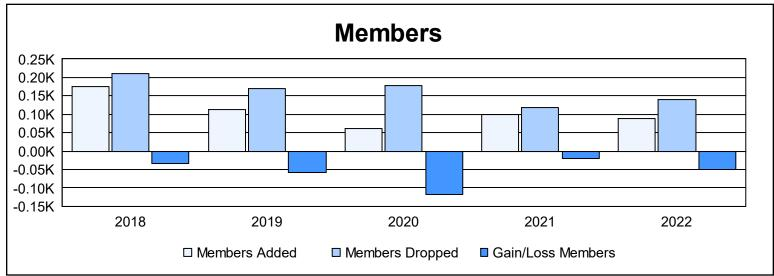
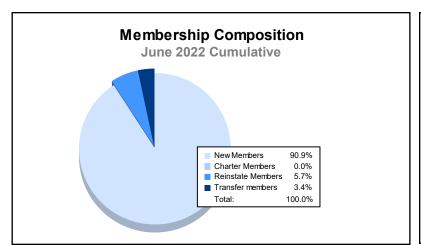
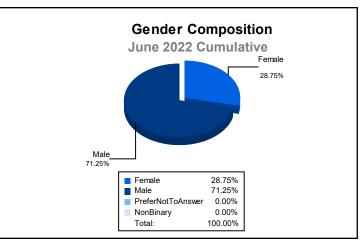
District 26 M2 As of June 2022 Cumulative

| Year | New Clubs | Dropped Clubs | Gain/ Loss Clubs | New Members | Charter Members | Reinstate Members | Transfer Members | Total Member Added | Total Members Dropped | Gain/ Loss Members |
|-----------|--------------|------------------|------------------------|----------------|--------------------|----------------------|---------------------|--------------------------|-----------------------------|--------------------------|
| 2017-2018 | 0 | 0 | 0 | 163 | 0 | 5 | 7 | 175 | 210 | -35 |
| 2018-2019 | 0 | 0 | 0 | 94 | 0 | 17 | 1 | 112 | 171 | -59 |
| 2019-2020 | 0 | 0 | 0 | 47 | 0 | 7 | 6 | 60 | 178 | -118 |
| 2020-2021 | 0 | 1 | -1 | 91 | 0 | 6 | 2 | 99 | 118 | -19 |
| 2021-2022 | 0 | 1 | -1 | 80 | 0 | 5 | 3 | 88 | 139 | -51 |
| Average | 0 | 0 | 0 | 95 | 0 | 8 | 4 | 107 | 163 | -56 |









MBR0065 Page 2 of 2 3/8/2023 9:28:00AM